BoS HMIS Users Meeting

February 2019



February's Agenda

Point in Time & Housing Inventory Count

Submission Process

Data Review

Data Corrections

HMIS@NCCEH Launch

Longitudinal System Analysis Update

What's Next



Point in Time & Housing Inventory Count

Point in Time & Housing Inventory Count

A one-day count of folks in the community experiencing homelessness and our resources to serve them

For BoS: January 30, 2019



Point in Time

A one-day count of folks in the community experiencing homelessness

For BoS: January 30, 2019



Sheltered Count:

Emergency Shelter, Transitional Housing



Unsheltered Count:

PIT night and service-based



Housing Inventory Count

A one-day count of the shelter and permanent housing resources our community has to serve folks experiencing homelessness

For BoS: January 30, 2019



Housing Inventory Count:

Emergency Shelter, Transitional Housing, Permanent Housing

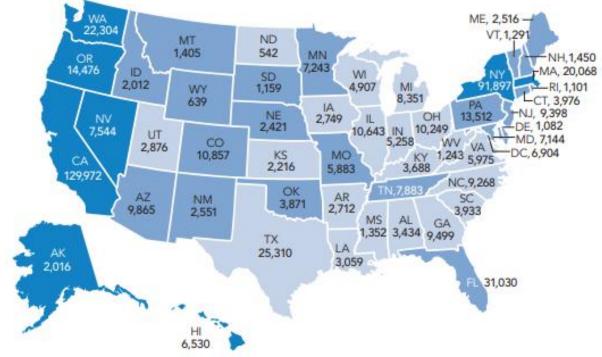


Point in Time & Housing Inventory Count

PIT and HIC data is used (for better or worse) by HUD and local stakeholders

In the Annual Homeless Assessment Report (AHAR) to Congress

EXHIBIT 1.6: Estimates of Homeless People By State, 2018





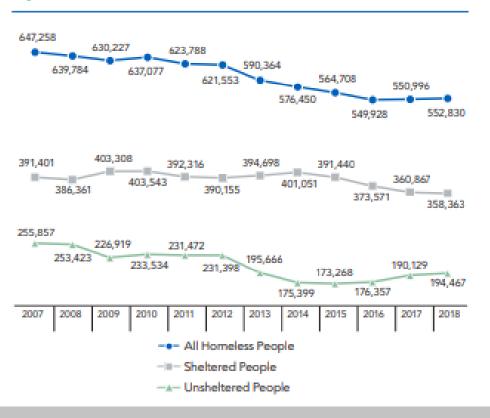
Point in Time & Housing Inventory Count

PIT and HIC data is used (for better or worse) by HUD and local stakeholders

In the Annual Homeless Assessment Report (AHAR) to Congress

EXHIBIT 1.1: PIT Estimates of People Experiencing Homelessness

By Sheltered Status, 2007–2018





Submission steps



1. Find your reports

- ✓ 0628 HIC Supplement for RRH and PSH
- ✓ 0629 Housing Inventory Count and 0630 Sheltered-Unsheltered PIT report for ES and TH



- 2. Review your reports
- 3. Make corrections
 - ✓ Ask Data Center for help!
 - ✓ Tell the Data Center when corrections are done



4. Submit accurate reports



Find Your Reports

PIT and HIC reports are run separately for each HMIS project

Homeless Projects have different reports than Permanent Housing Projects

Project Type	0628 HIC Supplement	0629 Housing Inventory Count	0630 Sheltered- Unsheltered PIT 2019
ES & TH		√	√
RRH & PSH			



Find Your Reports

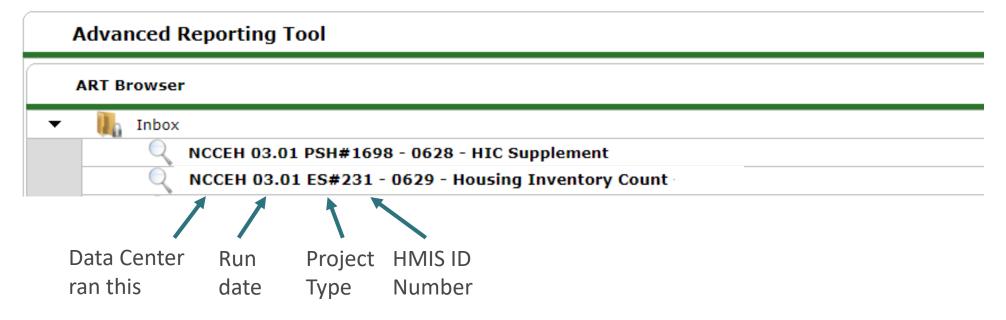
Good News - You don't have to run the reports this year. We will!

The reports for each of your projects will run in the AA's ART Inbox by Friday, March 1st

- If your agency wants the reports to be run elsewhere, please tell us know



Look for reports labeled with NCCEH, the run date, the project type, and the project number:





How do you know if your data is accurate?



Check for the correct entries and exits

- households



Check for missing details about client

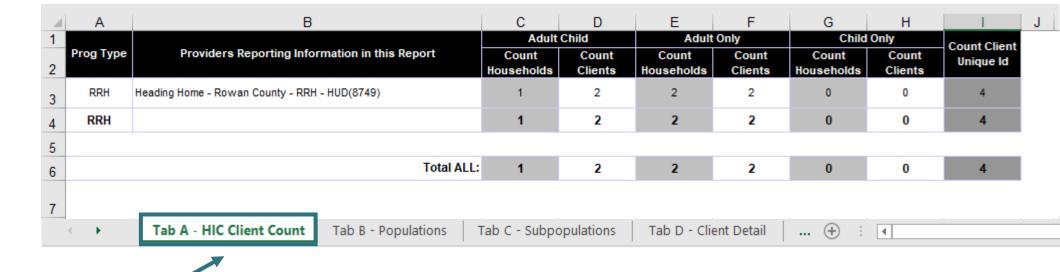
- Demographics
- Disabling Conditions
- Chronic Homelessness questions
- Client Location



Check for children alone



0628 – HIC Supplement

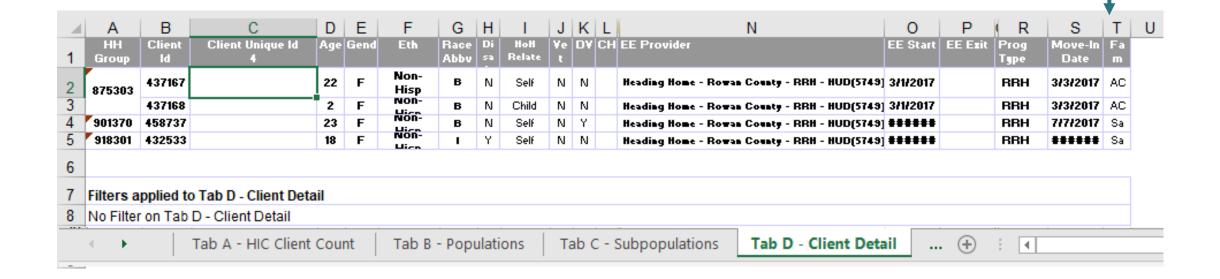


Confirm client totals for each tab



0628 – HIC Supplement

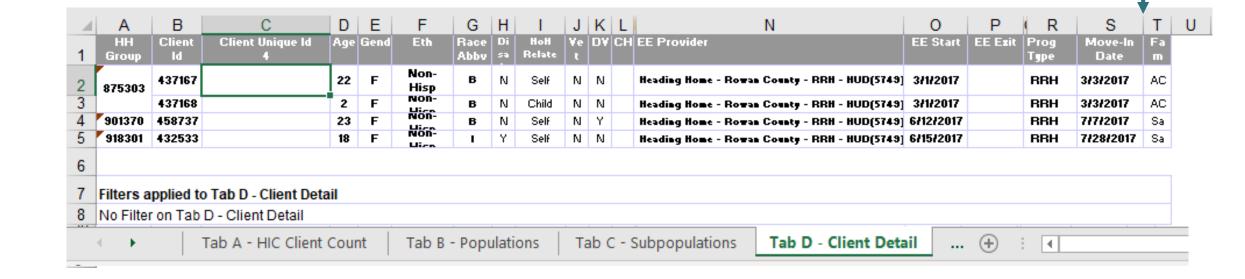
Expand Columns to see all of the data





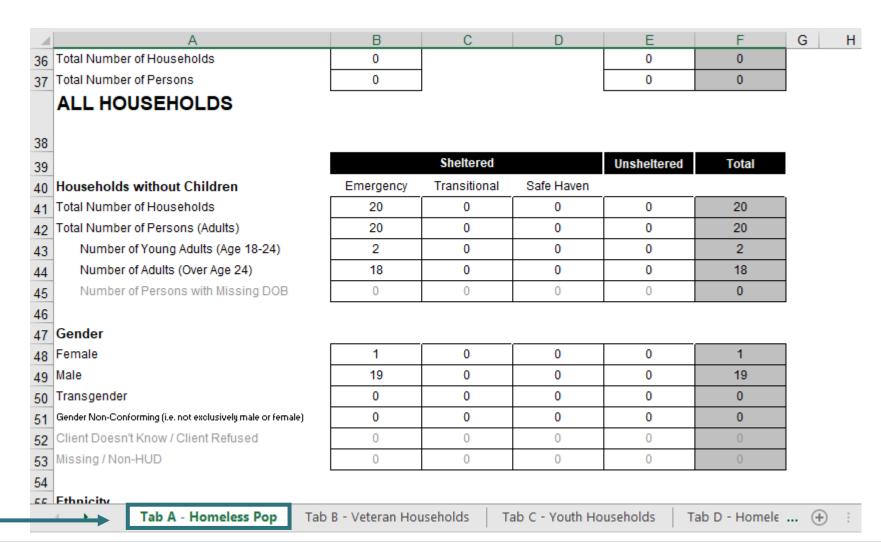
0628 – HIC Supplement

Expand Columns to see all of the data





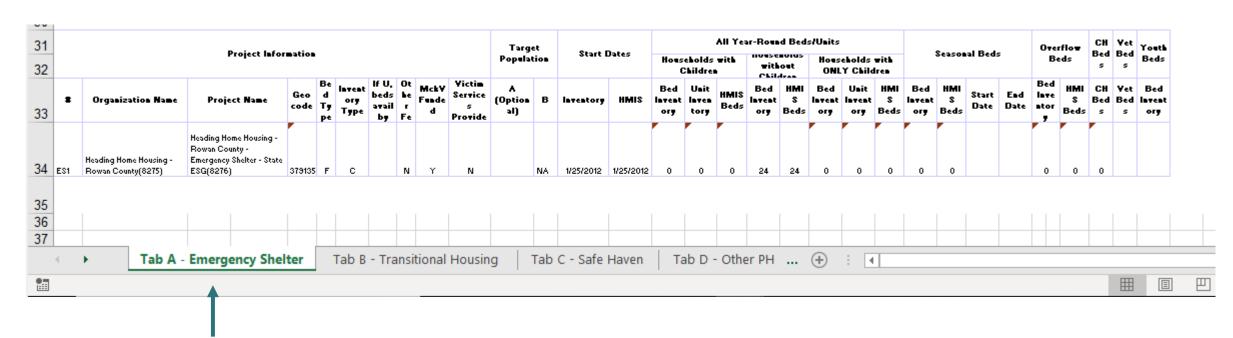
0630 – Sheltered Unsheltered PIT Report



Confirm client totals for each tab



0629 – Housing Inventory Count







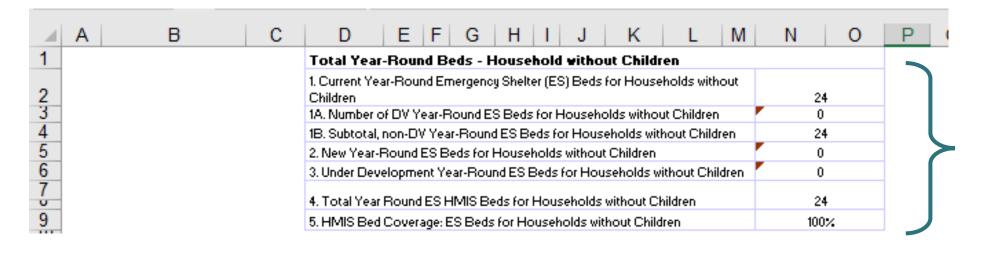
0629 – Housing Inventory Count

31											Targ	et		_			All Ye	ar-Rous	d Bed	s/Units		
32			Project Infor	mation							Popula		Start [Dates		eholds Childre		with Ckil	out		eholds Y Chile	
33	=	Organization Name	Project Name	Geo code	Be d Ty pe	ory Type	If U, beds avail by	he	Funde d		A (Option al)	В	Inventory	HMIS	Bed Invent ory	Unit Inven tory	HMIS Beds	Bed Invent	нмі	Bed Invent ory	Unit Invent ory	
34	ES1	Heading Home Housing - Rowan County(8275)	Heading Home Housing - Rowan County - Emergency Shelter - State ESG(8276)	379135	F	С		N	Y	N		NA	1/25/2012	1/25/2012	0	0	0	24	24	0	0	0

Look for total number of beds for each household type



0629 – Housing Inventory Count



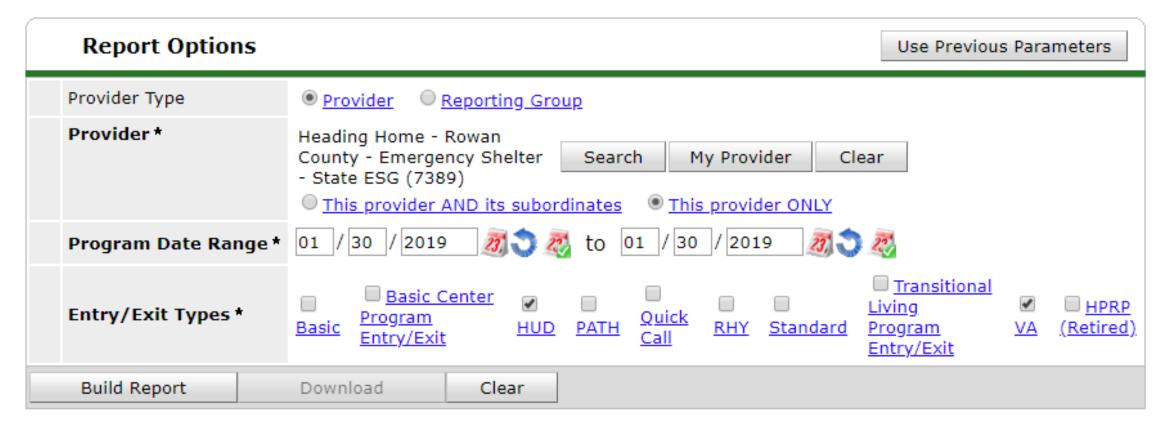
Coverage should always be 100% for HMIS participating projects



How can you get started before the reports are finalized? <u>CoC-APR</u> and <u>ESG CAPER</u> reports!



Run the CoC-APR or ESG-CAPER for the night of PIT: 01/30/2019





Question 5 a, #15

5a - Report Validations Table	
Report Validations Table	
1. Total Number of Persons Served	219
2. Number of Adults (age 18 or over)	172
3. Number of Children (under age 18)	47
4. Number of Persons with Unknown Age	0
5. Number of Leavers	2
6. Number of Adult Leavers	2
7. Number of Adult and Head of Household Leavers	2
8. Number of Stayers	217
9. Number of Adult Stayers	170
10. Number of Veterans	13
11. Number of Chronically Homeless Persons	29
12. Number of Youth Under Age 25	2
13. Number of Parenting Youth Under Age 25 with Children	1
14. Number of Adult Heads of Household	154
15. Number of Child and Unknown-Age Heads of Household	0
16. Heads of Households and Adult Stayers in the Project 365 Days or More	104

Click on the blue hyperlinked numbers for the specific clients



Question 5 a, #15

13. Number of Parenting Youth Under Age 25 with Children	1
14. Number of Adult Heads of Household	154
15. Number of Child and Unknown-Age Heads of Household	0
16. Heads of Households and Adult Stayers in the Project 365 Days or More	104



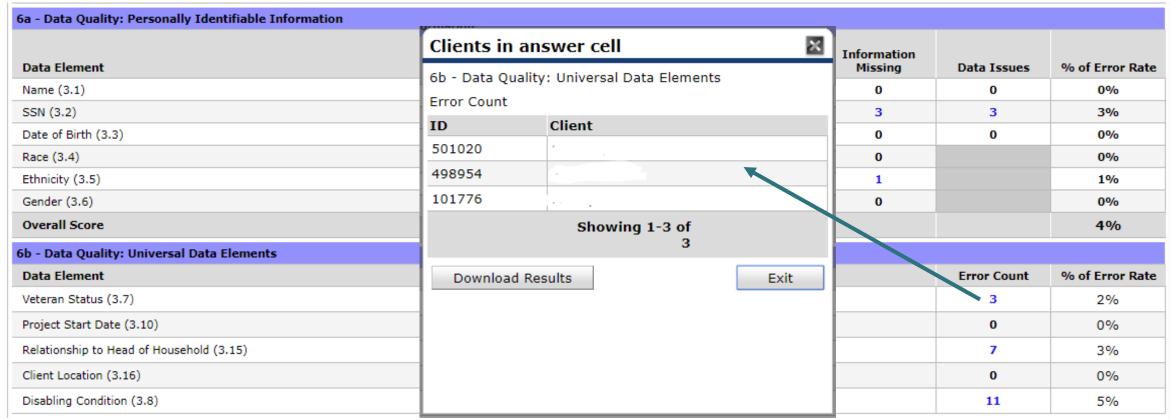
Question 6 a, b, d

Data Element	Client Doesn't Know/Client Refused	Information Missing	Data Issues	% of Error Rate
Name (3.1)	0	0	0	0%
SSN (3.2)	1	3	3	3%
Date of Birth (3.3)	0	0	0	0%
Race (3.4)	1	0		0%
Ethnicity (3.5)	1	1		1%
Gender (3.6)	0	0		0%
Overall Score				4%
6b - Data Quality: Universal Data Elements				
Data Element			Error Count	% of Error Rat
Veteran Status (3.7)			3	2%
Project Start Date (3.10)			0	0%
Relationship to Head of Household (3.15)			7	3%
Client Location (3.16)			0	0%
Disabling Condition (3.8)			11	5%

Click on the blue hyperlinked numbers for the specific clients



Question 6 a, b, d



Click on the blue hyperlinked numbers for the specific clients



Question 6 a, b, d

6d - Data Quality: Chronic Homelessness							
Entering into project type	Count of total records	Missing time in institution (3.917.2)	Missing time in housing (3.917.2)	Approximate Date started (3.917.3) DK/R/missing	Number of times (3.917.4) DK/R/missing	Number of months (3.917.5) DK/R/missing	% of records unable to calculate
ES, SH, Street Outreach	35			2	0	0	6%
тн	43	0	0	6	0	0	14%
PH(all)	20	0	0	1	0	1	10%
Total	98						10%





Also check for Household Type

Question 14 a, b

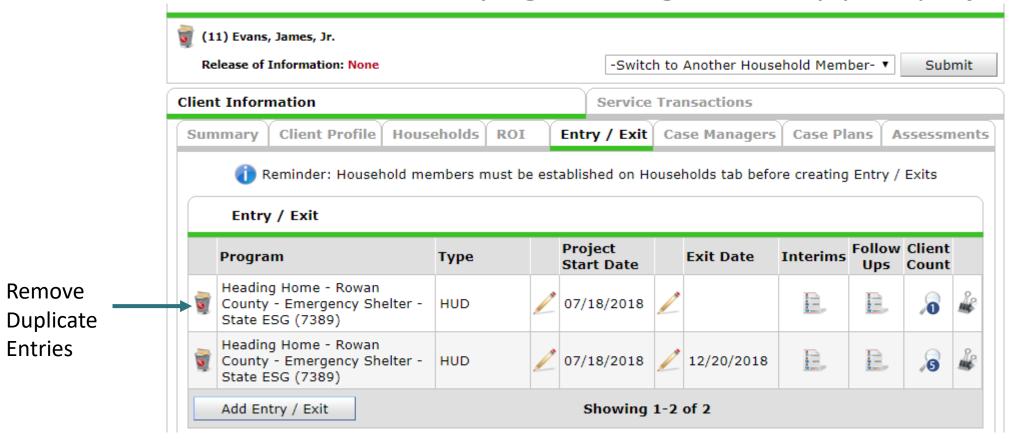
14a - Domestic Violence History					
	Total	Without Children	With Children and Adults	With Only Children	Unknown Household Type
Yes	36	22	14	0	0
No	136	110	26	0	0
Client Doesn't Know/Client Refused	0	0	0	0	0
Data not collected	0	0	0	0	0
Total	172	132	40	0	0
14b - Persons Fleeing Domestic Violence					
	Total	Without Children	With Children and Adults	With Only Children	Unknown Household Type
Yes	13	5	8	0	0
			6	•	_
No	22	16	0	0	0
No Client Doesn't Know/Client Refused		0	0	0	0
			_		

Click on the blue hyperlinked numbers for the specific clients



Make Corrections: Entries & Exits

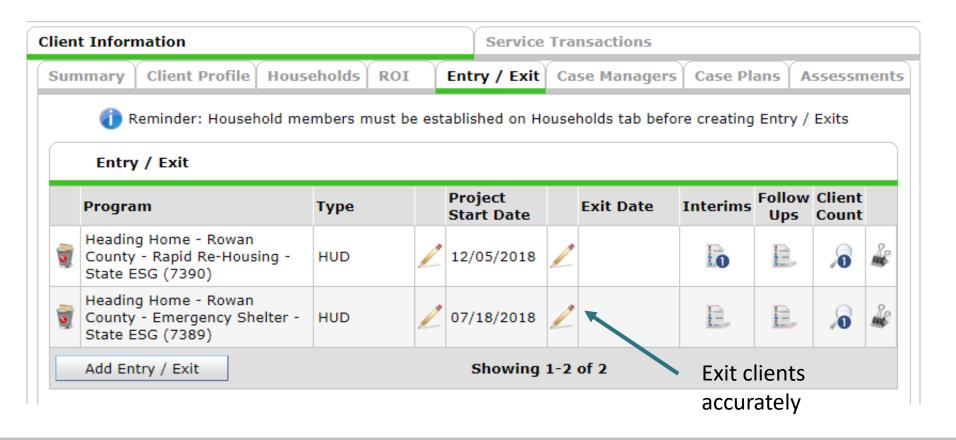
Exit clients who were not staying at/being served by your project





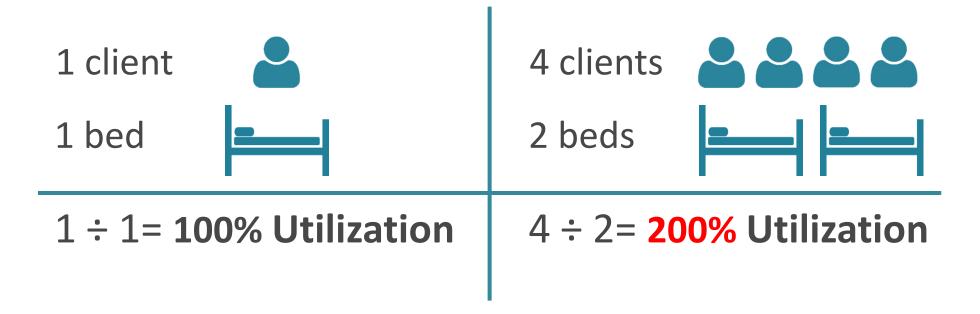
Make Corrections: Entries & Exits

Exit clients who were not staying at/being served by your project





Make Corrections: Utilization Rates





The percentage of Beds occupied on a given night must fall between 65% -105%



Does this make sense?



$$2 \div 4 = 50\%$$
 Utilization

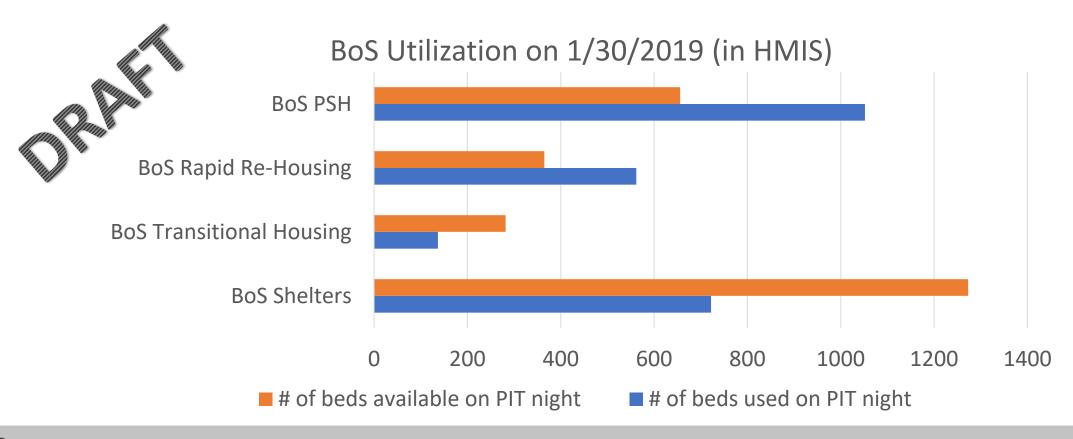


The percentage of Beds occupied on a given night must fall between 65% -105%



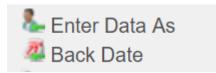
Make Corrections: Utilization Rates

Who slept in emergency shelter and transitional housing on PIT night?



Make Corrections: Missing data

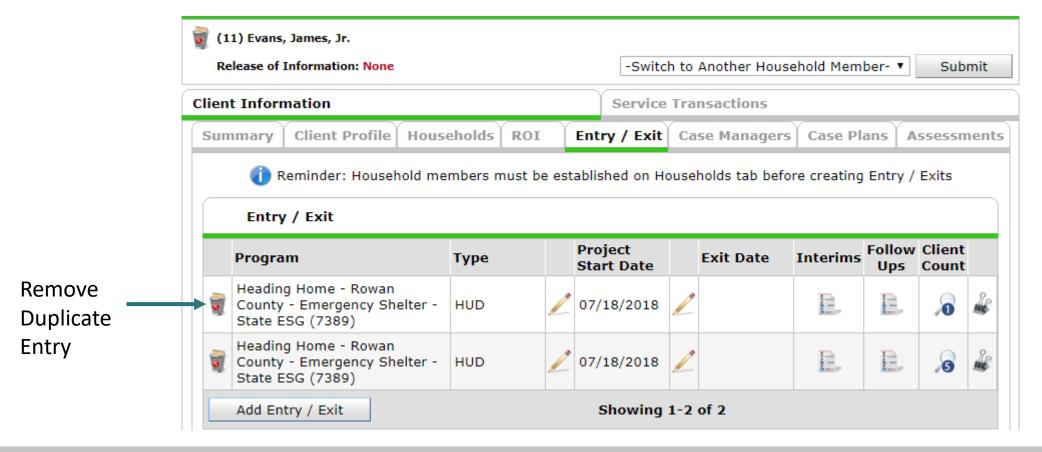
Always, always check your **Enter Data As** and **Backdate** modes Demographics don't change, so backdate will be the client's start date





Make Corrections: Child Alone

Children under 18 rarely enter projects alone. Check for extra Entries:





Make Corrections: Child Alone

If the correct entry is not in the child's Entry/Exit Tab, use the Households Guide to correct

ClientPoint Entries and Exits with households

Now that you have created your household, every time you enroll or exit (or provide a service) for your client you will see the "Household Members" section. It will list your household members, each with a check box by their name:

Household Members



To include Household members for this Entry / Exit, click the box beside each name. Only members from the SAME Household may be selected.



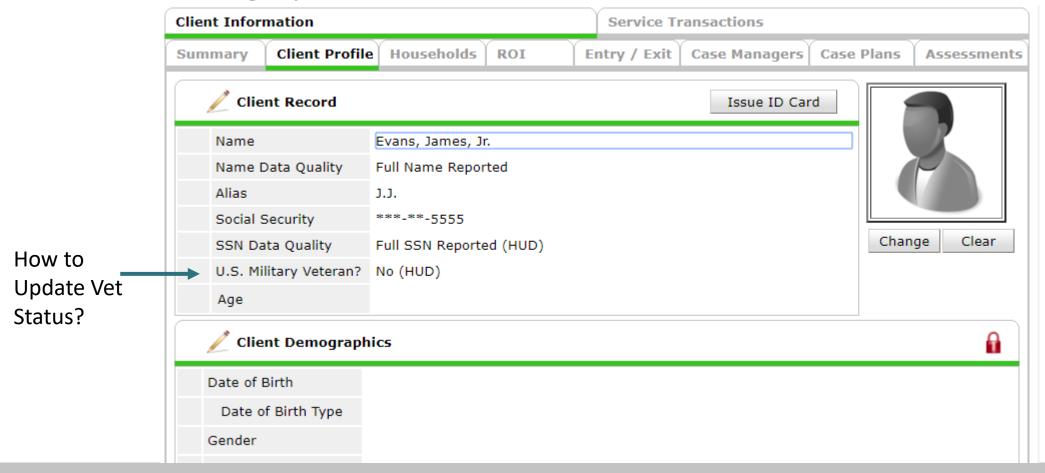
(104) Billy, Betty

(105) Billy, Brandy



Make Corrections: Missing data

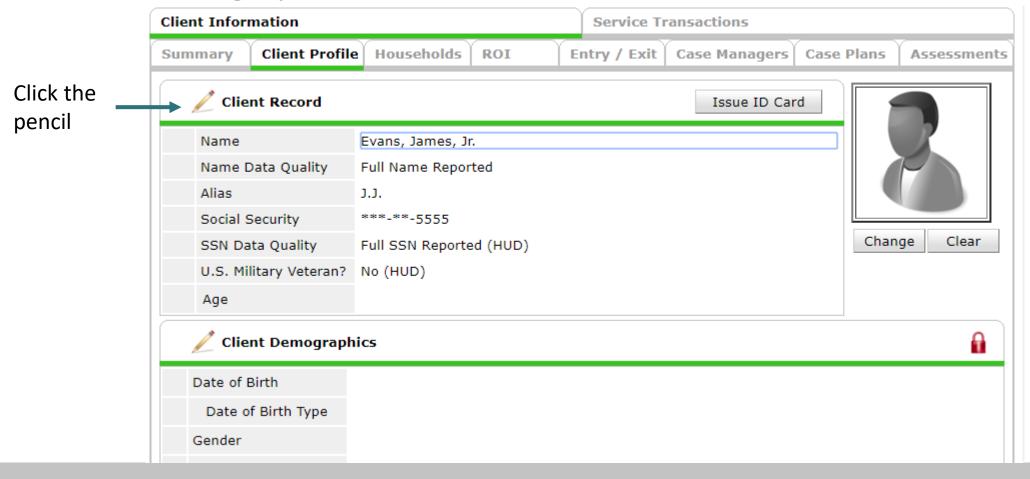
Client Demographics





Make Corrections: Missing data

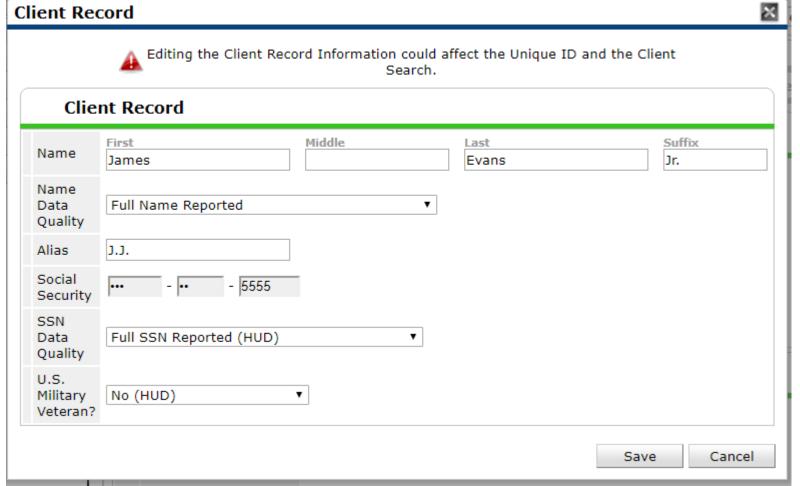
Client Demographics





Make Corrections: Missing data

Client Demographics



Change the dropdown as needed



Make Corrections

Once corrections are done, contact the Data Center so we can re-run the reports for you!



Submit Your Reports

Once your reports are accurate, formally submit them to the Data Center as final confirmation

BoS PIT & HIC Submission Link



Submit Your Reports



2019 BoS PIT & HIC Submission Form for HMIS Agencies

Please complete this form to submit final 2019 PIT & HIC data. At the bottom of this form, you will need to attach the HMIS reports required for your project type.

Emergency Shelter and Transitional Housing:

- 1. 0630 Sheltered-Unsheltered PIT
- 2. 0629 Housing Inventory Count

Permanent Supportive Housing and Rapid Re-Housing

1. 0628 HIC Supplement

You must complete this form for each project/program at your agency. All data should be submitted using this form by 3/22/2018.

The NCCEH Data Center is here to help you!

Please contact our Help Desk at 919-410-6997 or hmis@ncceh.org is you have any questions or need additional assistance.

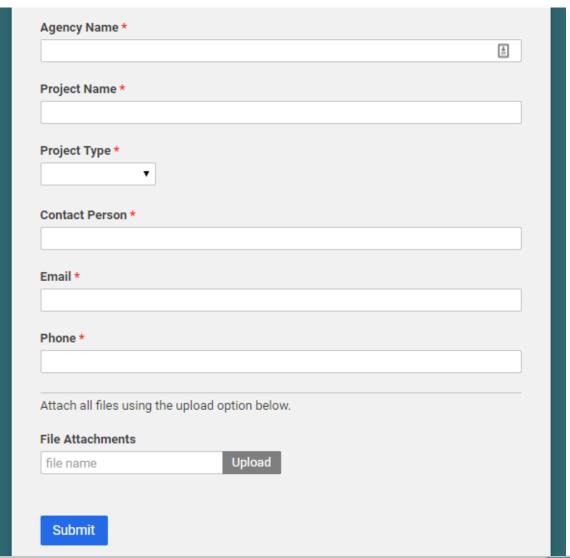


Submit Your Reports

Submit one form per HMIS project

Contact Person should be an HMIS User the Data Center can follow-up with

Attach both reports as File Attachments





HMIS@NCCEH Launch

HMIS@NCCEH Launch Update

Launch Date?

No, not yet.

How to prepare?

Keep collecting and entering data! Keep an eye out for new agreements to be sent via DocuSign emails

What is NCCEH doing?

Reviewing the demo site (the test run of the NC HMIS copy) for Quality Assurance. Many previous issues corrected, some new issues found.



Report Updates

Longitudinal System Analysis (LSA) Updates

Final deadline for review and corrections has been delayed (previously January 31st) due to the federal government shutdown.

New deadline has not been announced

Waiting for report updates and feedback before sharing data



What's Next?

What's Next Calendar

Date	Report Name
January 30 th	BoS Point in Time (PIT) Count
March 1 st	PIT and HIC Reports in ART Inbox
March 21st	March BoS HMIS Users Meeting
March 22 nd	PIT and HIC Reports Submission Deadline
April	HUD PIT Count and Housing Inventory Count (HIC) deadline
May 21 st – May 22 nd	Save the Date for NC's <u>Bringing It Home Conference</u>
May	HUD System Performance Measures (SPM) deadline



ncceh.org/hmis

access local support for Balance of State, Durham, & Orange CoCs

919.410.6997 or **hmis@ncceh.org**

helpdesk for local support

