## NC HMIS Wake HMIS User's Meeting January 2018



### North Carolina Coalition to End Homelessness

securing resources

encouraging public dialogue

advocating for public policy change

### Agenda

- 1. Welcome + Introductions
- 2. HMIS Updates on Entry Assessment
- 3. 2018 PIT/HIC
- 4. Recommended HMIS Reports
- 5. NCCEH reminders



# HMIS Updates on Entry Assessment

### Entry Assessment Format

# Text color will no longer indicate whether questions are required or not

### Old

### HOMELESS HISTORY INTERVIEW

Chronic homeless status is determined, by a client's hist street, in an emergency shelter, or a Safe Haven (SH).

However, intake staff should not instruct the client on the Responses should simply be the actual client responses.

### Questions must be asked exactly as they are prese

Prior Living Situation (Immediately Prior to Entry)	Emergency shelter, inc
Length of Stay in Previous Place	One month or more, b
Approximate date homelessness started:	/ / 23
Regardless of where they stayed last night - Number of times the client has been on the	-Select-

### New

### HOMELESS HISTORY INTERVIEW

Chronic homeless status is determined, by a client's hist street, in an emergency shelter, or a Safe Haven (SH).

However, intake staff should not instruct the client on the Responses should simply be the actual client responses.

#### Questions must be asked exactly as they are prese

Prior Living Situation (Immediately Prior to Entry)	-Select-
Length of Stay in Previous Place	-Select-
Approximate date homelessness started:	/ / 2
Regardless of where they stayed last night - Number of times the client has been on the	-Select-



What's required at Entry depends on several factors

Project Type

- **Funding Source**
- **Client Age or Household status**

System/CoC requirements



## Universal Data Elements

- Name
- Social Security Number
- Date of Birth
- Gender
- Race
- Ethnicity
- Veteran Status
- Disabling Condition
- Project Entry Date
- Project Exit Date

- Destination
- Relationship to Head of Household
- Client Location
- Housing Move-In Date
- Living Situation

Required for <u>all</u> projects participating in HMIS, <u>regardless</u> of funding source

## Universal Data Elements (UDE)

- Required to be collected by all projects participating in HMIS, regardless of funding source
- Establish the baseline data collection requirements for all contributing CoC projects
- Critical to federal reporting
  - AHAR, PIT, APR, CAPER, HOPWA, SSVF upload, etc.

### Universal for who?

Element	Required For:
Name	All Clients
Social Security Number	All Clients
Date of Birth	All Clients
Gender	All Clients
Race	All Clients
Ethnicity	All Clients
Veteran Status	All Clients

### Universal for who?

Element	Required For:
Disabling Condition	All Clients
Project Start Date	All Clients
Project Exit Date	All Clients
Destination	All Clients
Relationship to Head of Household	All Clients
Client Location	Heads of Household
Housing Move-In Date	Heads of Household
Living Situation	HoH* & Adults

## Required by Funding Source

Element	Funding Source:	<b>Required For:</b>
Income and Sources	CoC, ESG, HUD-VASH, HOPWA, VA-SSVF, VA-GPD, PATH, RHY	HoH & Adults
Non-Cash Benefits	CoC, ESG, HUD-VASH, HOPWA VA-SSVF, VA-GPD, PATH, some RHY	HoH & Adults
Health Insurance	CoC, ESG, HUD-VASH, HOPWA, VA-SSVF, VA-GPD, PATH, RHY	All Clients
Physical Disability (Type)	CoC, ESG, HUD-VASH, HOPWA, VA-GPD, PATH, RHY	All Clients
Developmental Disability (Type)	CoC, ESG, HUD-VASH, HOPWA, VA-GPD, PATH, RHY	All Clients
Chronic Health Condition (Type)	CoC, ESG, HUD-VASH, HOPWA, VA-GPD, PATH, RHY	All Clients

### Required by Funding Source

Element	Funding Source:	<b>Required For:</b>
HIV/AIDS (Type)	CoC, ESG, HUD-VASH, HOPWA, VA-GPD,	All Clients
Mental Health Problem (Type)	CoC, ESG, HUD-VASH, HOPWA, VA-GPD, PATH, RHY	All Clients
Substance Abuse (Type)	CoC, ESG, HUD-VASH, HOPWA, VA-GPD, PATH, RHY	All Clients
Domestic Violence	CoC, ESG, HUD-VASH, HOPWA, VA-GPD,	HoH & Adults
Contact	PATH, SO projects in CoC, ESG, RHY	HoH & Adults
Date of Engagement	PATH, SO projects in CoC, ESG, RHY	HoH & Adults
Bed Night Date	Nbn ES projects in ESG	All Clients
Housing Assessment Disposition	Coordinated Entry projects in CoC, ESG, VA-SSVF, VA-GPD	НоН

## Entry Assessment Location Questions

Beginning January 2018, NC County of Service is required for all client enrolled (not just multi-county agencies)

Contact Informatio	'n				
Start Date *		End Date			
Add					
Client's Emergency Contac	:t Information				
NC County of Service	-Select- 🔻 G				
			Save	Save & Exit	Exit



### **HMIS Location Questions**

Here are all the ways HMIS can track location:

- 1 Project Location
- 2 Client Location
- 3 Zip Code
- 4 County and City of Residence
- 5 NC County of Service

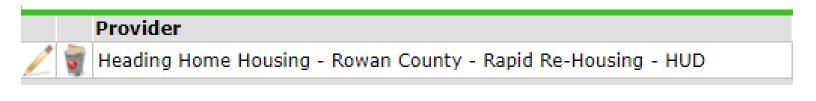


## **Project Location**

Required for	All Clients	
Data Entry	try Select Project with EDA mode and record Entry	
Maps Where Funding is assigned		
Collection Stage At Entry		
Reports inAll reports with the Project or E/E Provider prompt		

Level 5 projects\* have names which look like:

Agency Name – County – Project Name – Funding Source





\*Agencies with Multi-CoC projects in HMIS will not have this naming convention

### **Client Location**

Required for All Heads of Households	
Data Entry     Select CoC code from the dropdown	
Maps Where Funding is assigned	
Collection Stage At Entry, Interims, Exit	
Reports in#Demographics reports in ART*	

\*ART reports in folders with # in the name are custom reports from MCAH and frequently change. Check with the Data Center before submitting these reports.



### **Client Location**

### In HMIS:

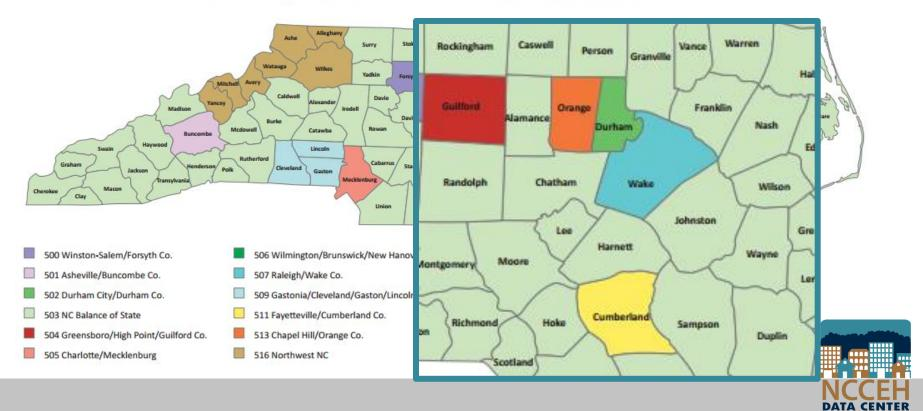
\*\*ANSWER Client Location for Head of Household only!\*\*

Client Location

-Select-

### North Carolina Continuum of Care (CoC) Primary Areas

۳



# Zip Code (of Last Permanent Address, if known)

Required for	None	
Data Entry	Enter five digit Zip Code	
Maps Where	Client became homeless	
Collection Stage	ollection Stage At Entry	
Reports in#Demographics reports in ART*		

	Zip Code (of Last Permanent Address, if known)	G				
Со	unty and City of Residen	ce refer to where	the client is	s living the	night bef	fore this assessment
	County of Residence	-Select-	G			
	City of Residence			Lookup	Clear	G
	**ANSWER Client Location f	or Head of Househo	ld only!**			
	Client Location	-Select-				¥

\*ART reports in folders with # in the name are custom reports from MCAH and frequently change. Check with the Data Center before submitting these reports.



# County and City of Residence

Required for	None	
Data Entry	try Select the County dropdown and City from the Look-up tool	
Maps Where	Client became homeless	
Collection Stage	At Entry	
Reports in#Demographics reports in ART*		

Zip Code (of Last	
Permanent Address, if	G
known)	

County and City of Residence refer to where the client is living the night before this assessment

	County of Residence	-Select- 🔻 G			
	City of Residence		Lookup	Clear	G
3	**ANSWER Client Location for Head of Household only!**				
	Client Location	-Select-			

\*ART reports in folders with # in the name are custom reports from MCAH and frequently change. Check with the Data Center before submitting these reports.



٧

# NC County of Service

Required for	All Clients (in Multi-County Agencies)		
Data Entry	Select the County from the dropdown		
Maps Where	Client is being served at information date		
Collection Stage	At Entry, Interims		
Reports in	NCCEH modified reports; #Demographics reports in ART*		

\*ART reports in folders with # in the name are custom reports from MCAH and frequently change. Check with the Data Center before submitting these reports.



## NC County of Service

**Only complete the NC County of Service question.** Please do not complete the VI-SPDAT assessments listed on the entry screen .

	FOLLOWING UNLESS				RATOR. IF
VI-SPDAT v2.0	(Individual)				
Start Date *	PRE-SURVEY	A. HISTORY OF HOUSING AND B. RIS HOMELESSNESS	C. SOCIALIZAT & DAILY FUNCTIONS	ION D. WELLNESS	GRAND TOTAL
Add					
<b>Contact Inform</b>	ation				
Start Date *		End Da	te		
Add					
ent's Emergency Con	tact Information				
NC County of Service	-Select- ▼	G			
			Save	Save & Exit	Exit

\*ART reports in folders with # in the name are custom reports from MCAH and frequently change. Check with the Data Center before submitting these reports.



2018 PIT/HIC

# What is the Point in Time Count (PIT)?



Count of people experiencing homelessness on a single night



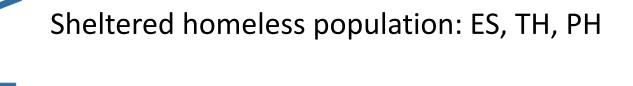
Must be completed during last 10 days of January

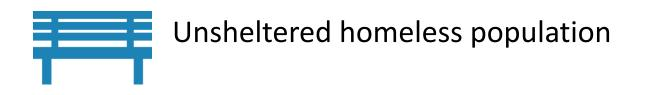


"Snapshot" of homelessness in the CoC



### Who is counted in the PIT?







Subpopulations: chronically homeless, mentally ill, Veterans, unaccompanied youth, HIV/AIDS



## 2018 PIT Changes

Gender Identity has a new option, "Gender Non-Conforming"

Survivor of Domestic Violence question refers only to clients who are homeless because they are fleeing domestic violence

Young parents are now divided into two age categories, under 18 and 18-24 years old



# What is the Housing Inventory Chart (HIC)?



An inventory of projects within our CoC that provide beds and units dedicated to serving persons who are homeless\*

- Primary intent is to serve homeless persons
- Homeless status verified
- Actual project clients are predominantly homeless



Completed on a single night in January



# What Projects Types are included?

Туре	Important Notes
Emergency Shelter (ES)	Beds in detox facilities not specifically dedicated to homeless persons should not be included
Transitional Housing (TH)	
Safe Haven (SH)	Does not exist in NC – should never be selected
Permanent Supportive Housing (PSH)	Must provide long-term housing to clients or families (1 member) with chronic homeless status
Rapid Re-housing (RRH)	Provide short or long term assistance Lease must be between landlord & client Client must be able to select the unit leased Unit cannot have restrictions for how long client leases
Other PH (OPH)	Long term housing not considered PSH or RRH Must be dedicated to homeless persons

## 2018 HIC Changes

# VA GPD component types have changed with the 2017 Data Standards

Component in GPD	Project Type on HIC
Bridge Housing	Transitional Housing
Low Demand	Safe Haven
Service Intensive Transitional Housing	Transitional Housing
Hospital to Housing	Transitional Housing
Clinical Treatment	Transitional Housing
Transition in Place	Permanent Housing - OPH

VA Contract Residential Services are recorded as Emergency Shelter on HIC and include VA:CRS in the Additional Federal Funding Sources



### Required PIT/HIC Reports

Project Type	NCCEH 2018 Housing Inventory Count Verification	0628 – HIC Supplement	0629 – Housing Inventory Count	0630 - Sheltered- Unsheltered PIT Report
Emergency Shelter (ES)	$\checkmark$		$\checkmark$	$\checkmark$
Transitional Housing (TH)	$\checkmark$		$\checkmark$	$\checkmark$
Rapid Re-Housing (RRH)	$\checkmark$	$\checkmark$		
Permanent Supportive Housing (PSH)	$\checkmark$	$\checkmark$		

## 2018 PIT/HIC Submission Process

- 1. Run PIT/HIC reports in ART and Complete PIT/HIC form
- 2. Review both for accuracy
- 3. Work with the Data Center to make corrections
- 4. Upload reports online using Data Center form
- 5. Data Center reviews form
  - ✓ We will contact you if corrections are needed



\*Process is for each Project in HMIS

## When reviewing, what do I look for?

### Accuracy

Are the project details correct? Is the number of beds reported correct? Are the details about the beds reported correct?

Does utilization make sense?



### **Utilization Rates**

The percentage of Beds occupied on a given night Rates must fall between 65% -105%

### 

Utilization rate: 7 ÷ 3= 233%



### NCCEH 2018 Housing Inventory Count Verification

New Report adapted from Ohio's HMIS system

Allows verification by Agency Admin for each HMIS project's inventory for all elements required by HUD

Let's take a look!



## Uploading your HIC/PIT reports

### Wake 2018 PIT & HIC Submission Form

Please complete this form to submit final 2018 PIT & HIC data. At the bottom of this form, you will need to attach HMIS reports required for your project type.

You must complete this form for each project/program at your agency. All data should be submitted using this form by 2/21/2018.

The NCCEH Data Center is here to help you! Please contact our Help Desk at 919-410-6997 or hmis@ncceh.org if you have any questions or need additional assistance.

Agency Name *	
	±
Project Name *	
Project Type *	
▼	

### **Contact Information**

Please enter the name of the person we should contact for data corrections or questions about the data submitted.

Contact Person\*

What's on deck?

## Upcoming HUD Reports

Due	Report Name
Feb 15	State Emergency Solutions Grant Consolidated Annual Performance and Evaluation Report (ESG CAPER)
Feb 23	Point in Time Count (PIT) and Housing Inventory Count (HIC)
May	System Performance Measures (SPM)
September	CoC Competition (NOFA)
December	Annual Housing Assessment Report (AHAR)
Ongoing	Annual Performance Report (APR)



Recommended HMIS Reports

### Quick Guide to Recommended Reports

### Guide to Recommended HMIS Reports

NCCEH Data Center January 2018



North Carolina Coalition to End Homelessness securing resources encouraging public dialogue advocating for public policy change

## Data security depends on all of us



Do not leave your computer logged in & unattended



Do not share passwords



Alert us when staff with access to HMIS leave your agency



### ncceh.org/hmis

access local support for Balance of State, Wake, Durham, & Orange CoCs

### 919.410.6997 or hmis@ncceh.org

helpdesk for local support



### North Carolina Coalition to End Homelessness

securing resources

encouraging public dialogue

advocating for public policy change

919.755.4393

www.ncceh.org