CONTINUUM OF CARE: HOMELESS COUNT

Emergency Shelters, Transitional Housing, and Unsheltered Count North Carolina Point-in-Time Count: January 28, 2015

CoC INFORMATION			
Continuum of Care: Chapel Hill/Orange County (NC-513)			
Counties covered in this report:	Orange County		
Date of Count:	of Count: January 28, 2015		
Contact Person:	Jamie Rohe		
Phone:	919-245-2496		
Email:	jrohe@orangecountync.gov		

	TOTAL HOMELESS COUNT (all people)					
		Emergency & Seasonal	Transitional Housing	Unsheltered	TOTAL	
Hou	seholds with Adults <u>and</u> Children (adults and children v	who are togeth	er on the night	t of the count)		
1	1 Number of Households 0 9 0 9					
2	Total Number of People	0	28	0	28	
3	# of People age 17 or younger	0	19	0	19	
4	# of People age 18-24	0	0	0	0	
5	# of People age 25 or older	0	9	0	9	
6	# of People in Chronically Homeless Families (head of household has a disability AND has been homeless for at least 1 year or has had 4 episodes in last 3 years)	0		0	0	
7	# of Households that are Chronically Homeless	0		0	0	
	Gender (adults and children)					
8	Female	0	16	0	16	
9	Male	0	12	0	12	
10	Transgender: male to female	0	0	0	0	
11	Transgender: female to male	0	0	0	0	
	Ethnicity (adults and children)					
12	Non-Hispanic/Non-Latino	0	22	0	22	
13	Hispanic/Latino	0	6	0	6	
	Race (adults and children)					
	White	0	0	0	0	
15	Black or African-American	0	17	0	17	
	Asian	0	0	0	0	
	American Indian or Alaska Native	0	0	0	0	
18	Native Hawaiian or Other Pacific Islander	0	0	0	0	
19	Multiple Races (also indicate races in rows 14-18)	0	11	0	11	

	TOTAL HOMELESS COUNT continued						
		Emergency &		Unsheltered	TOTAL		
		Seasonal	Housing				
	Households <u>without</u> Children (single adults, adult couples without children, adults with adult sons/daughters)						
	Number of Households	81	0	19	100		
	Total Number of People	81	0	20	101		
	# of People age 18-24	0	0	0	0		
23	# of People age 25 or older	81	0	20	101		
24	# of People who are Chronically Homeless (have a disability AND have been homeless for at least 1 year or have had 4 episodes in last 3 years)	12		13	25		
	Gender						
	Female	12	0	7	19		
	Male	68	0	13	81		
	Transgender: male to female	1	0	0	1		
28	Transgender: female to male	0	0	0	0		
	Ethnicity						
	Non-Hispanic/Non-Latino	77	0	19	96		
30	Hispanic/Latino	4	0	1	5		
	Race						
-	White	27	0	14	41		
32	Black or African-American	54	0	5	59		
33	Asian	0	0	0	0		
34	American Indian or Alaska Native	0	0	1	1		
35	Native Hawaiian or Other Pacific Islander	0	0	0	0		
	Multiple Races (also indicate races in rows 31-35)	0	0	0	0		
	Households of Only Children (all members of household are under 18: unaccompanied children, adolescent parents						
	their children, adolescent siblings, etc.)						
37	Number of Households	0	0	0	0		
	Total Number of Children age 17 or younger	0	0	0	0		
	Gender						
39	Female	0	0	0	0		
40	Male	0	0	0	0		
41	Transgender: male to female	0	0	0	0		
42	Transgender: female to male	0	0	0	0		
	Ethnicity						
43	Non-Hispanic/Non-Latino	0	0	0	0		
44	Hispanic/Latino	0	0	0	0		
	Race						
	White	0	0	0	0		
	Black or African-American	0	0	0	0		
	Asian	0	0	0	0		
\vdash	American Indian or Alaska Native	0	0	0	0		
49	Native Hawaiian or Other Pacific Islander	0	0	0	0		
	Multiple Races (also indicate races in rows 45-49)	0	0	0	0		
TOT	ALS						
51	Total Homeless People (Rows 2+21+38)	81	28	20	129		
52	Total People Age 18 and Over (Rows 4+5+21)	81	9	20	110		
53	Total Chronically Homeless People (Rows 6+24)	12		13	25		

HOMELESS SUBPOPULATION COUNT (adults only)					
		Emergency & Seasonal	Transitional Housing	Unsheltered	TOTAL
SUBI	POPULATIONS: How many <u>adults</u> are:				
54	Seriously Mentally III	21	2	7	30
55	Substance Use Disorder	10	3	5	18
56	Persons with HIV/AIDS	1	0	0	1
57	Victims of Domestic Violence (optional)	5	4	2	11
DISC	HARGES: How many <u>adults</u> were discharged from the	following place	s within 30 da	ys of becoming	homeless?
58	Criminal Justice System (jails, prisons)	9	0	0	9
59	Behavioral Health (mental health/substance use)	5	1	0	6
60	Health Care System (hospitals)	3	0	2	5

VETERAN SUBPOPULATION COUNT:

Out of the total households, please list the following information for <u>households that included a veteran</u>.

		Emergency & Seasonal	Transitional Housing	Unsheltered	TOTAL	
Veteran Households with Adults <u>and</u> Children (adults and children who are together on the night of the count)						
61	Number of Households	0	0	0	0	
62	Total Number of People	0	0	0	0	
63	Total Number of Veterans	0	0	0	0	
	# of People in Chronically Homeless Families					
64	(head of household has a disability AND has been homeless for at least 1 year or has had 4 episodes in last 3 years)	0		0	0	
65	# of Households that are Chronically Homeless	0		0	0	
	Gender (veterans only)	_			_	
66	Female	0	0	0	0	
67	Male	0	0	0	0	
68	Transgender: male to female	0	0	0	0	
	Transgender: female to male	0	0	0	0	
	Ethnicity (veterans only)					
70	Non-Hispanic/Non-Latino	0	0	0	0	
71	Hispanic/Latino	0	0	0	0	
	Race (veterans only)					
72	White	0	0	0	0	
73	Black or African-American	0	0	0	0	
74	Asian	0	0	0	0	
75	American Indian or Alaska Native	0	0	0	0	
76	Native Hawaiian or Other Pacific Islander	0	0	0	0	
77	Multiple Races (also indicate races in rows 72-76)	0	0	0	0	
Vete	ran Households <u>without</u> Children (single adults, adult cou	ples without cl	nildren, adults	with adult son,	daughters)	
78	Number of Households	11	0	1	12	
79	Total Number of People	11	0	1	12	
80	Total Number of Veterans	11	0	1	12	
	# of People who are Chronically Homeless (have a disability AND have been homeless for at least 1 year or have had 4 episodes in last 3 yrs)	2		1	3	
	Gender (veterans only)					
82	Female	2	0	1	3	
83	Male	9	0	0	9	
	Transgender: male to female	0	0	0	0	
	Transgender: female to male	0	0	0	0	
	Ethnicity (veterans only)					
86	Non-Hispanic/Non-Latino	11	0	1	12	
87	Hispanic/Latino	0	0	0	0	
	Race (veterans only)					
88	White	2	0	0	2	
89	Black or African-American	9	0	0	9	
90	Asian	0	0	0	0	
91	American Indian or Alaska Native	0	0	1	1	
92	Native Hawaiian or Other Pacific Islander	0	0	0	0	
93	Multiple Races (also indicate races in rows 88-92)	0	0	0	0	

YOUTH SUBPOPULATION COUNT:

Out of the total households, please list the following information for <u>households composed entirely of youth</u> (all people in the household are <u>age 24 or younger</u>).

		Emergency &	Transitional	Unsheltered	TOTAL
		Seasonal	Housing	Offstiertered	IOIAL
94	Total Number of Households	0	0	0	0
95	Number of Parenting Youth Households	0	0	0	0
93	(parent/guardian age 24 or younger, with children present)	U	U	U	U
	Number of Unaccompanied Youth Households				
96	(ene en mere people age = 1 en year-gen menear men	0	0	0	0
	parent/guardian present)				
_	Total Number of People	0	0	0	0
98	Number of People in Parenting Youth Households	0	0	0	0
99	Number of Parenting Youth (=a parent 24 or younger)	0	0	0	0
100	Number of Parenting Youth age 17 or younger	0	0	0	0
101	Number of Parenting Youth age 18-24	0	0	0	0
102	Number of Children with Parenting Youth	0	0	0	0
	(child 17 or younger with parent(s) 24 or younger)	Ů		ŭ	
103	Number of Unaccompanied Youth	0	0	0	0
103	(age 24 or younger without their parent/guardian present)	Ů		ŭ	Ü
104	Number of Unaccompanied Children 17 or younger	0	0	0	0
105	Number of Unaccompanied Young Adults age 18-24	0	0	0	0
	Gender (parenting youth & unaccompanied youth only)				
106	Female	0	0	0	0
107	Male	0	0	0	0
108	Transgender: male to female	0	0	0	0
109	Transgender: female to male	0	0	0	0
	Ethnicity (parenting youth & unaccompanied youth only)				
110	Non-Hispanic/Non-Latino	0	0	0	0
111	Hispanic/Latino	0	0	0	0
	Race (parenting youth & unaccompanied youth only)				
112	White	0	0	0	0
113	Black or African-American	0	0	0	0
114	Asian	0	0	0	0
115	American Indian or Alaska Native	0	0	0	0
116	Native Hawaiian or Other Pacific Islander	0	0	0	0
117	Multiple Races (also indicate races in rows 112-116)	0	0	0	0

CONTINUUM OF CARE: PERMANENT HOUSING COUNT

Rapid Re-Housing and Permanent Supportive Housing North Carolina Point-in-Time Count: January 28, 2015

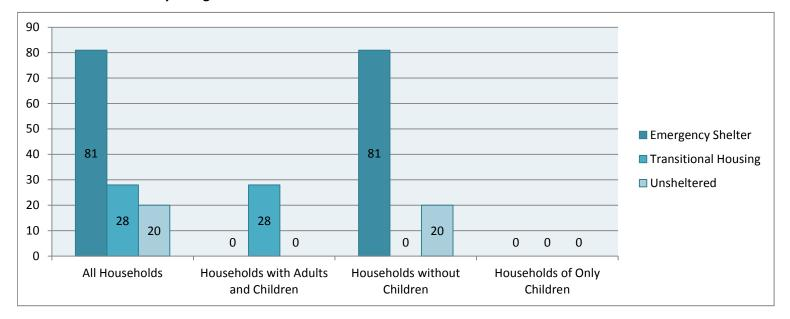
Households with Adults and Children (adults and children who are together on the night of the count) 1 Number of Households 5 19 2 Total Number of People 188 52 3 # of People age 17 or younger 13 19 4 # of People age 18-24 11 7 5 # of People age 25 or older 4 26 6 (head of household has a disability AND has been homeless for at least 1 year or has had 4 episodes in last 3 years) # of Households that were Chronically Homeless at entry 6 (head of household has a disability AND has been homeless for at least 1 year of has had 4 episodes in last 3 years) # of Households that were Chronically Homeless at entry 7 (head of household has a disability AND has been homeless for at least 1 year of has had 4 episodes in last 3 years) Gender (adults and children) # Female 13 3 36 9 Male 13 3 36 9 Male 13 3 36 10 Transgender: male to female 10 0 0 11 Transgender: female to male 0 0 0 12 Number of Households 0 0 35 13 Total Number of Households 0 0 35 13 Total Number of People age 18-24 0 0 35 14 # of People age 18-24 0 0 35 14 # of People age 18-24 0 0 35 15 Total Number of People 30 35 16 Howe a disability AND were homeless for at least 1 year or had 4 episodes 10 3 years) Gender 17 Female 0 0 0 14 19 Transgender: female to female 0 0 0 0 0 0 0 0 0 0 0 0 0 0 0 0 0 0 0		PERMANENT HOUSING COUNT of FORMERLY HOMELESS PEOPLE					
Number of Households 5 19			Rapid Re-Housing				
Number of Households 5 19	Hous	Households with Adults and Children (adults and children who are together on the night of the count)					
3							
3	2	Total Number of People	18	52			
4 # of People age 18-24			13	19			
# of Persons in Chronically Homeless Families at entry			1	7			
# of Persons in Chronically Homeless Families at entry 6 (head of household has a disability AND has been homeless for at least 1 vear or has had 4 episodes in last 3 years) # of Households that were Chronically Homeless at entry 7 (head of household has a disability AND has been homeless for at least 1 vear or has had 4 episodes in last 3 years) Gender (adults and children) 8 Female 13 36 9 Male 5 16 10 Transgender: male to female 0 0 0 11 Transgender: female to male 0 0 0 Households without Children (single adults, adult couples without children, adults with adult sons/daughters) 12 Number of Households 13 Total Number of People 0 35 13 Total Number of People 0 35 14 # of People age 18-24 0 0 0 35 15 # of Persons who were Chronically Homeless at entry 16 (have a disability AND were homeless for at least 1 year or had 4 episodes in 3 years) Gender 17 Female 0 0 14 18 Male 0 14 19 Transgender: male to female 0 0 0 Households of Only Children (all members of household are under 18: unaccompanied children, adolescent parents and their children, adolescent siblings, etc.) 21 Number of Households 0 0 0 22 Total Number of Children age 17 or younger 0 0 0 23 Female 0 0 0 24 Male 0 0 0 25 Transgender: male to female 0 0 0 26 Transgender: female to male 0 0 0 27 Transgender: female to female 0 0 0 28 Total Number of Children age 17 or younger 0 0 0 29 Transgender: female to female 0 0 0 20 Transgender: female to female 0 0 0 20 Transgender: female to female 0 0 0 21 Total Number of Children age 17 or younger 0 0 0 22 Total Number of Households 23 Female 0 0 0 24 Male 0 0 0 27 Transgender: female to female 0 0 0 28 Total People (Rows 2+13+22) 18 8 87 27 Total People Age 18 and Over (Rows 4+5+13) 5 68		. •	4	26			
Total Number of People age 18-24 15 # of People age 25 or older 16 16 18 19 18 18 18 19 18 18	6	(head of household has a disability AND has been homeless for at least 1	0	0			
Section Female 13 36 36 36 36 37 36 37 36 37 36 37 36 37 36 37 37	7	(head of household has a disability AND has been homeless for at least 1	0	0			
9 Male		Gender (adults and children)					
10 Transgender: male to female 0 0 0 0 11 Transgender: female to male 0 0 0 0 0 Households without Children (single adults, adult couples without children, adults with adult sons/daughters) 12 Number of Households 0 35 13 Total Number of People 0 35 14 # of People age 18-24 0 0 0 15 # of People age 25 or older 0 35 16 Hope of Persons who were Chronically Homeless at entry (have a disability AND were homeless for at least 1 year or had 4 episodes of the disability AND were homeless for at least 1 year or had 4 episodes of the disability AND were homeless for at least 1 year or had 4 episodes of the disability AND were homeless for at least 1 year or had 4 episodes of the disability AND were homeless for at least 1 year or had 4 episodes of the disability AND were homeless for at least 1 year or had 4 episodes of the disability AND were homeless for at least 1 year or had 4 episodes of the disability AND were homeless for at least 1 year or had 4 episodes of the disability AND were homeless for at least 1 year or had 4 episodes of the disability AND were homeless for at least 1 year or had 4 episodes of the disability AND were homeless for at least 1 year or had 4 episodes of the disability AND were homeless for at least 1 year or had 4 episodes of the disability AND were homeless for at least 1 year or had 4 episodes of the disability AND were homeless for at least 1 year or had 4 episodes of the disability AND were homeless for at least 1 year or had 4 episodes of the disability AND were homeless for at least 1 year or had 4 episodes of the disability AND were homeless for at least 1 year or had 4 episodes of the disability AND were homeless for at least 1 year or had 4 episodes of the disability AND were homeless for at least 1 year or had 4 episodes of the disability AND were homeless for at least 1 year or had 4 episodes of the disability AND were homeless for a tentry for Polica And And And And And And And And And An	8	Female	13	36			
Transgender: female to male	9	Male	5	16			
Households without Children (single adults, adult couples without children, adults with adult sons/daughters) 12 Number of Households 13 Total Number of People 0 35 14 # of People age 18-24 0 0 0 15 # of People age 25 or older # of Persons who were Chronically Homeless at entry 16 (have a disability AND were homeless for at least 1 year or had 4 episodes in 3 years) Gender 17 Female 0 21 18 Male 10 144 19 Transgender: male to female 20 Transgender: female to male Households of Only Children (all members of household are under 18: unaccompanied children, adolescent parents and their children, adolescent siblings, etc.) 21 Number of Households 22 Total Number of Children age 17 or younger Gender 23 Female 0 0 0 Total Number: female to female 0 0 0 0 Total Stransgender: male to female 0 0 0 0 0 Totals 7 Total People (Rows 2+13+22) 28 Total People Age 18 and Over (Rows 4+5+13) 5 68	10	Transgender: male to female	0	0			
12 Number of Households	11	Transgender: female to male	0	0			
13 Total Number of People 0 35 14 # of People age 18-24 0 0 0 15 # of People age 25 or older 0 35 # of Persons who were Chronically Homeless at entry 16 (have a disability AND were homeless for at least 1 year or had 4 episodes in 3 years) 9 Gender 17 Female 0 21 18 Male 0 14 19 Transgender: male to female 0 0 0 20 Transgender: female to male 0 0 0 Households of Only Children (all members of household are under 18: unaccompanied children, adolescent parents and their children, adolescent siblings, etc.) 21 Number of Households 0 0 0 22 Total Number of Children age 17 or younger 0 0 0 23 Female 0 0 0 24 Male 0 0 0 25 Transgender: male to female 0 0 0 26 Transgender: male to female 0 0 0 26 Transgender: female to male 0 0 0 TOTALS 28 Total People (Rows 2+13+22) 18 87 Total People Age 18 and Over (Rows 4+5+13) 5 68	Hous	seholds <u>without</u> Children (single adults, adult couples without childre	en, adults with adult so	ons/daughters)			
14 # of People age 18-24	12	Number of Households	0	35			
# of People age 25 or older	13	Total Number of People	0	35			
# of Persons who were Chronically Homeless at entry (have a disability AND were homeless for at least 1 year or had 4 episodes in 3 years) Gender 17 Female 0 21 18 Male 0 14 19 Transgender: male to female 0 0 0 20 Transgender: female to male 0 0 0 Households of Only Children (all members of household are under 18: unaccompanied children, adolescent parents and their children, adolescent siblings, etc.) 21 Number of Households 0 0 0 22 Total Number of Children age 17 or younger 0 0 Gender 23 Female 0 0 0 24 Male 0 0 0 25 Transgender: male to female 0 0 0 Totals 27 Total People (Rows 2+13+22) 28 Total People (Rows 2+13+22) 28 Total People Age 18 and Over (Rows 4+5+13) 5 68	14	# of People age 18-24	0	0			
16 (have a disability AND were homeless for at least 1 year or had 4 episodes in 3 years) Gender	15	# of People age 25 or older	0	35			
17 Female 0 21 18 Male 0 14 19 Transgender: male to female 0 0 20 Transgender: female to male 0 0 Households of Only Children (all members of household are under 18: unaccompanied children, adolescent parents and their children, adolescent siblings, etc.) 0 0 21 Number of Households 0 0 0 22 Total Number of Children age 17 or younger 0 0 0 Gender 0 0 0 0 23 Female 0 0 0 0 24 Male 0 0 0 0 25 Transgender: male to female 0 0 0 0 26 Transgender: female to male 0 0 0 0 TOTALS 18 87 87 28 Total People Age 18 and Over (Rows 4+5+13) 5 68		(have a disability AND were homeless for at least 1 year or had 4 episodes	0	9			
18 Male 0 14 19 Transgender: male to female 0 0 20 Transgender: female to male 0 0 Households of Only Children (all members of household are under 18: unaccompanied children, adolescent parents and their children, adolescent siblings, etc.) 21 Number of Households 0 0 22 Total Number of Children age 17 or younger 0 0 Gender 0 0 23 Female 0 0 24 Male 0 0 25 Transgender: male to female 0 0 26 Transgender: female to male 0 0 TOTALS 18 87 27 Total People (Rows 2+13+22) 18 87 28 Total People Age 18 and Over (Rows 4+5+13) 5 68		Gender					
19 Transgender: male to female 0 0 0 Transgender: female to male 0 0 0 Households of Only Children (all members of household are under 18: unaccompanied children, adolescent parents and their children, adolescent siblings, etc.) 21 Number of Households 0 0 0 22 Total Number of Children age 17 or younger 0 0 Gender 0 0 23 Female 0 0 0 24 Male 0 0 0 25 Transgender: male to female 0 0 0 Transgender: male to female 0 0 0 Totals Total People (Rows 2+13+22) 18 87 Total People Age 18 and Over (Rows 4+5+13) 5 68	17	Female	0	21			
Transgender: female to male 0 0 Households of Only Children (all members of household are under 18: unaccompanied children, adolescent parents and their children, adolescent siblings, etc.) 21 Number of Households 0 0 22 Total Number of Children age 17 or younger 0 0 Gender 23 Female 0 0 0 24 Male 0 0 0 25 Transgender: male to female 0 0 Transgender: female to male 0 0 Totals 27 Total People (Rows 2+13+22) 18 87 28 Total People Age 18 and Over (Rows 4+5+13) 5 68	18	Male	0	14			
Households of Only Children (all members of household are under 18: unaccompanied children, adolescent parents and their children, adolescent siblings, etc.) 21 Number of Households 22 Total Number of Children age 17 or younger Gender 23 Female 0 0 0 24 Male 0 0 0 25 Transgender: male to female 0 0 0 7 TOTALS 27 Total People (Rows 2+13+22) 28 Total People Age 18 and Over (Rows 4+5+13) 5 68	19	Transgender: male to female	0	0			
and their children, adolescent siblings, etc.) 21 Number of Households 0 0 22 Total Number of Children age 17 or younger 0 0 Gender 0 0 23 Female 0 0 24 Male 0 0 25 Transgender: male to female 0 0 26 Transgender: female to male 0 0 TOTALS 0 0 27 Total People (Rows 2+13+22) 18 87 28 Total People Age 18 and Over (Rows 4+5+13) 5 68	20	Transgender: female to male	0	0			
22 Total Number of Children age 17 or younger 0 0 Gender 0 0 23 Female 0 0 24 Male 0 0 25 Transgender: male to female 0 0 26 Transgender: female to male 0 0 TOTALS 27 Total People (Rows 2+13+22) 18 87 28 Total People Age 18 and Over (Rows 4+5+13) 5 68			accompanied children,	, adolescent parents			
Gender 0 0 23 Female 0 0 24 Male 0 0 25 Transgender: male to female 0 0 26 Transgender: female to male 0 0 TOTALS 27 Total People (Rows 2+13+22) 18 87 28 Total People Age 18 and Over (Rows 4+5+13) 5 68	21	Number of Households	0	0			
23 Female 0 0 24 Male 0 0 25 Transgender: male to female 0 0 26 Transgender: female to male 0 0 TOTALS 27 Total People (Rows 2+13+22) 18 87 28 Total People Age 18 and Over (Rows 4+5+13) 5 68	22	Total Number of Children age 17 or younger	0	0			
24 Male 0 0 25 Transgender: male to female 0 0 26 Transgender: female to male 0 0 TOTALS 27 Total People (Rows 2+13+22) 18 87 28 Total People Age 18 and Over (Rows 4+5+13) 5 68		Gender					
25 Transgender: male to female 0 0 26 Transgender: female to male 0 0 TOTALS 27 Total People (Rows 2+13+22) 18 87 28 Total People Age 18 and Over (Rows 4+5+13) 5 68	23	Female	0	0			
26 Transgender: female to male 0 0 TOTALS 27 Total People (Rows 2+13+22) 18 87 28 Total People Age 18 and Over (Rows 4+5+13) 5 68	24	Male	0	0			
TOTALS 27 Total People (Rows 2+13+22) 18 87 28 Total People Age 18 and Over (Rows 4+5+13) 5 68	25	Transgender: male to female	0	0			
27 Total People (Rows 2+13+22) 18 87 28 Total People Age 18 and Over (Rows 4+5+13) 5 68	26	Transgender: female to male	0	0			
28 Total People Age 18 and Over (Rows 4+5+13) 5 68	TOTA	ALS					
28 Total People Age 18 and Over (Rows 4+5+13) 5 68	27	Total People (Rows 2+13+22)	18	87			
			5	68			
			0	9			

Subp	Subpopulations: How many <u>adults</u> are:					
30	Seriously Mentally III	0	51			
31	Substance Use Disorder	0	28			
32	Persons with HIV/AIDS	0	0			
33	Victims of Domestic Violence (optional)	0	0			
34	Veterans	0	1			
How	How many <u>adults</u> were discharged from the following systems within 30 days of becoming homeless?					
35	Criminal Justice System (jails, prisons)	0	0			
36	Behavioral Health System (mental health/substance use)	0	0			
37	Health Care System (hospitals)	0	0			

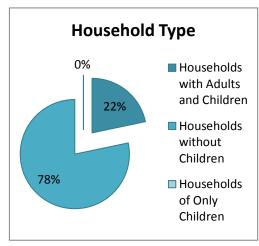
SUMMARY OF HOM	IELESS COUNT				
Percenta Number of people homeless					
Total homeless people	129	100%			
People in emergency shelter	81	63%			
People in transitional housing	28	22%			
People who were unsheltered	20	16%			
AGE & HOUSEHOLD TYPE					
Adults in families with children	9	7%			
Children in families	19	15%			
Adults in households without children	101	78%			
Children in households without adults	0	0%			
YOUTH (under age 25)					
Total people in youth households	0	0%			
People in parenting youth households	0	0%			
Unaccompanied youth	0	0%			
VETERANS	•				
Total people in veteran households	12	9%			
Total veterans	12	9%			
Veterans in families with children	0	0%			
Veterans in households without children	12	9%			
CHRONICALLY HOMELESS PEOPLE	•				
Total chronically homeless people	25	19%			
Chronically homeless people in families with children	0	0%			
Chronically homeless adults without children	25	19%			
SUBPOPULATIONS	•				
Adults with a serious mental illness	30	23%			
Adults with a substance use disorder	18	14%			
Adults with HIV/AIDS	1	1%			
Adults who are victims of domestic violence	11	9%			

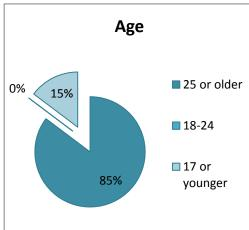
2015 Point-in-Time Count Data: Chapel Hill/Orange County Continuum of Care

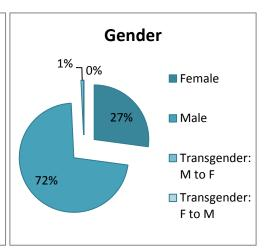
2015 Homeless Count by Living Situation



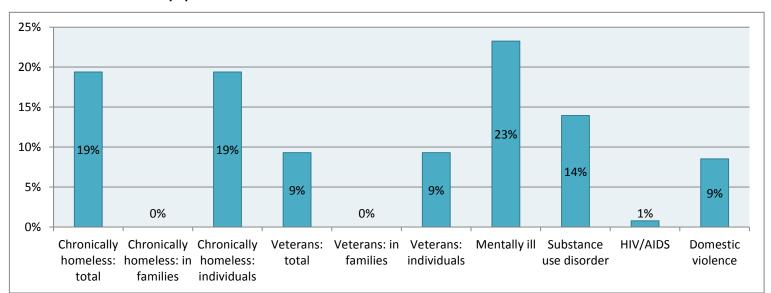
2015 Homeless Count Demographics



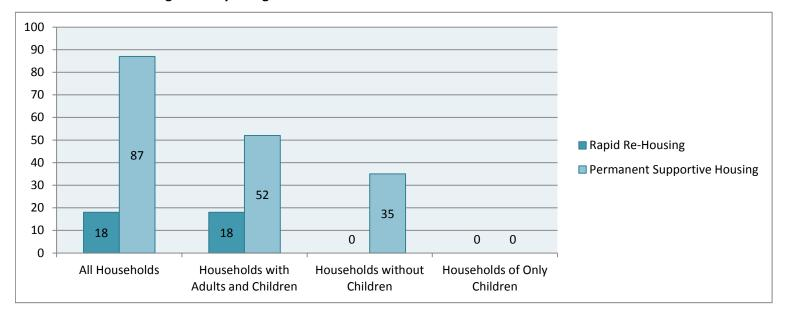




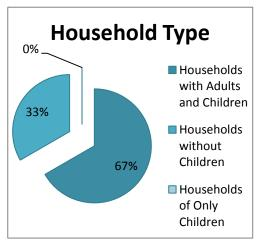
2015 Homeless Count Subpopulations

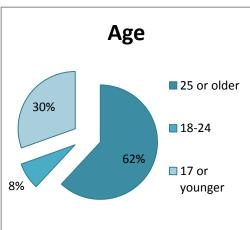


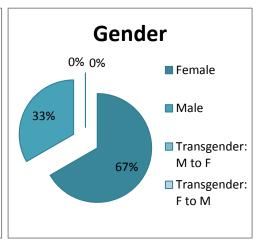
2015 Permanent Housing Count by Living Situation



2015 Permanent Housing Count Demographics







2015 Permanent Housing Count Subpopulations

