

Steering Committee Meeting
July 13, 2020
12 PM


### Welcome

#### Reminders

Your line is muted.

We will unmute the line during Q&A pauses.


The chat box is available to use anytime.





### Roll Call

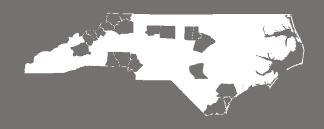
- We will conduct Roll Call for Regional Leads and atlarge members to confirm quorum for voting.
- All participants must enter their full names, so we can document their participation in the minutes.







# Agenda

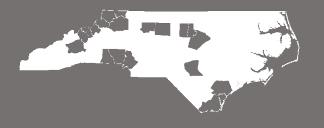


# Agenda

- Crisis Response Application Overview
- Selection Recommendations
- Next Steps



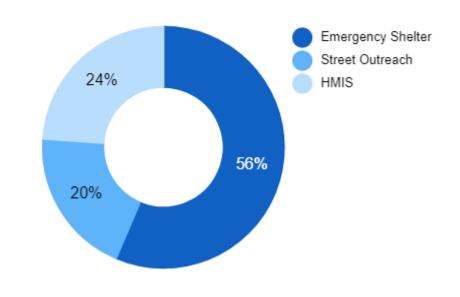
# Crisis Response Application Overview

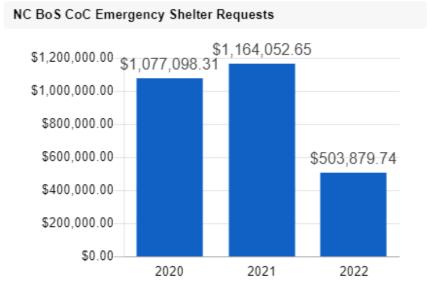


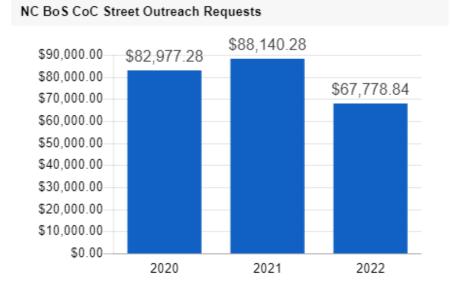
#### **ESG-CV-1** Crisis Response Application Summary

| Total CoC Crisis Response Available | \$3,399,366.00 |
|-------------------------------------|----------------|
| Total Crisis Response Requests      | \$2,984,927.10 |
| Total Emergency Shelter Requests    | \$2,745,030.70 |
| Total Street Outreach Requests      | \$238,896.40   |
| Total HMIS Requests                 | \$1,000.00     |
| Total Project Applications          | 25             |

#### Total Requests by Activity Type









| Region | ESG-CV-1 Allocation | Crisis Response Allocation if 40% | Crisis Response<br>Total Request | % Crisis Response<br>Total Request |
|--------|---------------------|-----------------------------------|----------------------------------|------------------------------------|
| 1      | \$426,528.00        | \$170,611.20                      | \$210,305.60                     | <mark>49%</mark>                   |
| 2      | \$398,825.00        | \$159,530.00                      | \$159,487.00                     | 40%                                |
| 3      | \$646,533.00        | \$258,613.20                      | \$233,200.00                     | 36%                                |
| 4      | \$570,933.00        | \$228,373.20                      | \$210,000.00                     | 37%                                |
| 5      | \$1,024,307.00      | \$409,722.80                      | \$380,441.00                     | 37%                                |
| 6      | \$671,793.00        | \$268,717.20                      | \$254,879.98                     | 38%                                |
| 7      | \$1,233,738.00      | \$493,495.20                      | \$636,429.00                     | <mark>52%</mark>                   |
| 8      | \$570,253.00        | \$228,101.20                      | 0                                | 0%                                 |
| 9      | \$778,417.00        | \$311,366.80                      | \$148,812.52                     | 19%                                |
| 10     | \$794,528.00        | \$317,811.20                      | \$285,000.00                     | 36%                                |
| 11     | \$368,031.00        | \$147,212.40                      | \$147,212.00                     | 40%                                |
| 12     | \$512,145.00        | \$204,858.00                      | \$128,600.00                     | 25%                                |
| 13     | \$502,309.00        | \$200,923.60                      | \$190,560.00                     | 38%                                |
| CoC    | \$8,498,340.00      | \$3,399,336.00                    | \$2,984,927.10                   | 35%                                |

# **Selection Criteria and Funding Amount**

Selection criteria and approach

- Thresholds
- Quality of program design and application
- Geographic coverage and fair share
- Regional priority and recommendation

| Item                  |                |
|-----------------------|----------------|
| Total Request         | \$2,984,927.10 |
| Total Selected        | \$2,672,801.36 |
| ES Selected           | \$2,485,917.48 |
| SO Selected           | \$ 185,883.88  |
| HMIS Selected         | \$ 1,000.00    |
| # Applicants Selected | 25             |



# NCCEH staff selected most applicants at full funding request levels.

| Applicant                      | Applicant Request | Activity | Regional Committee |
|--------------------------------|-------------------|----------|--------------------|
| HERE in Jackson County         | \$85,000          | ES, SO   | Region 1           |
| REACH of Haywood               | \$42,000          | ES       | Region 1           |
| Blue Ridge Community Health    | \$159,487         | SO, HMIS | Region 2           |
| Family Care Center             | \$53,000          | ES       | Region 3           |
| Family Guidance Center         | \$75,200          | ES       | Region 3           |
| McDowell Mission Ministries    | \$105,000         | ES, SO   | Region 3           |
| Greater Mt. Airy Ministries    | \$70,000          | ES       | Region 4           |
| ECHO Ministries                | \$70,000          | ES       | Region 4           |
| Diakonos, Inc.                 | \$70,000          | ES       | Region 4           |
| Union County Community Shelter | \$184,941         | ES, SO   | Region 5           |
| Crisis Ministry of Davidson    | \$60,000          | ES       | Region 5           |



# NCCEH staff selected most applicants at full funding request levels.

| Applicant                             | Application Request | Activity | Regional Committee |
|---------------------------------------|---------------------|----------|--------------------|
| Turning Point                         | \$115,500           | ES       | Region 5           |
| Family Crisis Council                 | \$20,000            | ES       | Region 5           |
| Family Abuse Services                 | \$149,879.98        | ES       | Region 6           |
| Allied Churches                       | \$105,000           | ES       | Region 6           |
| Union County Community Shelter        | \$83,246            | ES, SO   | Region 7           |
| Outreach Mission                      | \$346,531           | ES       | Region 7           |
| Hand Up Ministries                    | \$55,800            | ES       | Region 9           |
| Hope Station                          | \$285,000           | ES       | Region 10          |
| River City Community Development      | \$147,212           | ES       | Region 11          |
| Greenville Community Shelter          | \$30,000            | ES       | Region 12          |
| Center for Family Violence Prevention | \$98,600            | ES       | Region 12          |
| Onslow Community Outreach             | \$190,560           | ES       | Region 13          |



### 2 Regions had Crisis Response Applications over 40%

#### Region 1: Southwest

- 3 applicants
- Crisis Response Allocation: \$170,611.20
- Crisis Response Applications: \$210,305.60

#### Region 7

- 2 applicants
- Crisis Response Allocation: \$493,495.20
- Crisis Response Applications: \$636,429.00



### 2 Regions had Crisis Response Applications over 40%

In regions where applications were higher than 40%, staff reviewed annual budget allocations for 2020, 2021, and 2022.

Removed all funding from 2022

Region 1: REACH of Macon County

- Removed \$12,461.22 allocated for 2022
- Final selected application budget: \$70,844.38

Region 7: Outreach Missions

- Removed \$206,652 allocated for 2022
- Final selected application budget: \$346,531.00

Both agencies will be able to apply for removed 2022 funding in ESG-CV-2 RFA(s)



# 2 applications were not selected due to problems with program design and thresholds.

#### Franklin-Vance-Warren Opportunity

- Applied for ES and SO
- Application focused on homelessness prevention rather than eligible Crisis Response activities
  - Demonstrates lack of understanding ESG admin and program requirements
- 8 unmet, 4 partially met standards and thresholds of 22 total
- Projected outcomes do not align with budgeted funding
  - 40 households with \$87,000

#### Mercer Foundation

- Applied for very small SO project (\$6,000)
- Application focused on Housing Stabilization activities rather than Crisis Response activities.
  - · Demonstrates lack of understanding ESG admin and program requirements
- 8 unmet, 3 partially met standards and thresholds of 22 total
- Project outcomes do not align with budgeted funding
  - 60 individuals served with \$6,000

Staff recommend a 'No' for now and will reach out to both agencies to understand and prepare better applications for future RFAs.



### **Questions and discussion**

Steering Committee will approve the slate of Crisis Response applicants.

Questions? Motion.



# NCCEH requests that NC BoS CoC apply for HMIS funds from ESG-CV

- Still not word from the state about other funding sources.
- NC BoS CoC has an HMIS shortfall of \$151,423
- NC BoS CoC has \$414,438.90 still available in Crisis Response
- NCCEH requests to apply for \$151,423 on NC BoS CoC's behalf for HMIS Lead activities

Questions? Motion



## **Funding Process Timeline**

| Activity   | Due Date                     |
|--|------------------------------|
| Crisis Response Applicant Approval                               | July 13 (Steering Committee) |
| Crisis Response Selection Notification                           | July 13                      |
| Application Finalization – Project Apps and Regional Application | July 13-16                   |
| All applications due to NC DHHS                                  | July 17                      |

#### Next Steps

- Notify applicants whether their applications have been approved for submission
- Prep and finalize the CoC Regional Application for submission
- All materials due to NC DHHS by <u>Friday</u>, <u>July 17<sup>th</sup> at 5 PM</u>
  - Staff will submit the Regional Application.
  - Agencies will submit Crisis Response and Housing Stabilization Project App and materials directly to NC DHHS.



# Adjournment

Next Steering Committee Meeting:

Tuesday, August 4, 10:30 AM – 12:00 PM

Keep in touch bos@ncceh.org 919.755.4393

